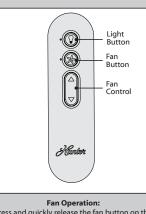


f 🞯

(

HUNTER - SYMPHONY - CEILING FAN TROUBLESHOOTING GUIDE





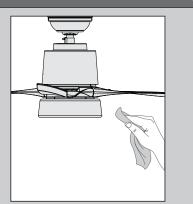
Press and quickly release the fan button on the remote control to turn the fan OFF or ON. Use the fan control directional pad to raise or lower the fan to the desired speed. Press and hold the fan button to reverse the fan direction.

Light Operation: Press and quickly release the light button on the remote control to turn the light OFF or ON. Press and hold the light button for continuous dim.

 \bigcirc Ø Hander

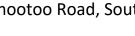
Slide the remote into the cradle when not in use.

17



www.HunterFan.com 1.888.830.1326

Cleaning the fan - use soft brushes or cloths to prevent scratching. Cleaning products may damage the finishes.

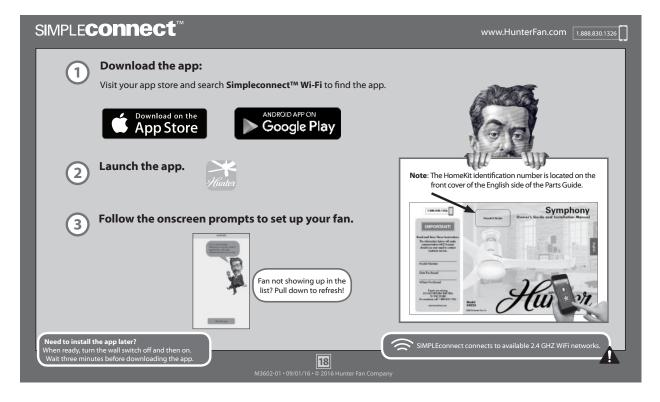




#2 Chootoo Road, South Aranguez, San Juan, Trinidad



HUNTER - SYMPHONY - CEILING FAN TROUBLESHOOTING GUIDE









HUNTER - SYMPHONY - CEILING FAN TROUBLESHOOTING GUIDE

